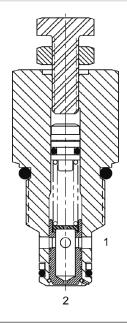
PB-FCA ADJUSTABLE FLOW CONTROL VALVE, PRESSURE COMPENSATED



DESCRIPTION

8 size, 3/4-16 thread, "Power" series, pressure compensated, flow control valve.

OPERATION

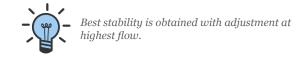
The cartridge maintains a constant flow rate out of (1) regardless of load pressure changes in the circuit downstream of (1). The adjustable control differential spring load can be set to customer flow specification (see options for ranges). The valve begins to respond to load changes when the flow through the valve creates a pressure differential from (2) to (1), greater than 200 PSI (14 bar), with accurate flow maintenance from 200 to 3500 PSI (14 to 241 bar). Reverse flow (1) to (2) returns through the control orifice and is non-compensated. The regulated flow increases from low to high with clockwise rotation of the knob.

FEATURES

- · Hardened parts for long life.
- Industry common cavity.
- Fine low-torque adjustment.

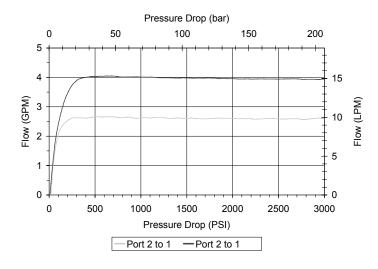
HYDRAULIC SYMBOL





PERFORMANCE

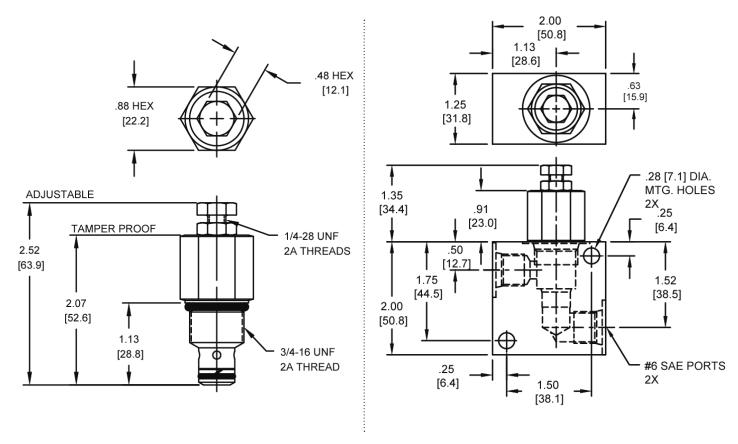
Actual Test Data (Cartridge Only)



4 GPM (15 LPM)
3500 PSI (241 bar)
36 to 3000 SSU (3 to 647 cSt)
ISO 18/16/13
-40° to 250°F (-40° to 120°C)
.26 lbs (.12 kg)
General Purpose Hydraulic Fluid
25 ft-lbs (34 Nm)
POWER 2W
40500005
21191100


WARNING: the specifications/application data shown in our catalogs and data sheets are intended only as a general guide for the product described (herein). Any specific application should not be undertaken without independent study, evaluation, and testing for suitability.

DIMENSIONS



Body Weight: .39 lbs (.18 kg)

ORDERING INFORMATION



WARNING: the specifications/application data shown in our catalogs and data sheets are intended only as a general guide for the product described (herein). Any specific application should not be undertaken without independent study, evaluation, and testing for suitability.