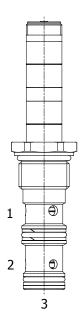
# **EU-F3G** 3 WAY PRESSURE COMPENSATED PRIORITY TYPE PROPORTIONAL FLOW REGULATOR



# **DESCRIPTION**

12 size, 1" 1/16-12 thread, "Tecnord" series, solenoid operated, normally closed, spool style, 3 ways priority type pressure compensated proportional flow regulator. It can also be used as a restrictive-type 2 way, pressure-compensated flow regulator when the bypass line (port 2) is blocked.

#### **OPERATION**

EU-F3G maintains a constant flow rate out of (1) regardless of load pressure variations in the circuit downstream of (3) and regardless bypass pressure variations in the circuit downstream of (2). Excess flow bypasses out of (2). When coil is not energized, there is no regulated flow out of (1).

**OPERATION OF MANUAL OVERRIDE OPTION:** to override, turn the manual override screw counterclockwise. To release turn the manual override screw clockwise.

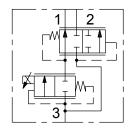
### **FEATURES**

- · Hardened parts for long-life.
- · Industry common cavity.
- · Excellent linearity and low hysteresis characteristics.
- · Cartridges are voltage interchangeable.
- · Optional coil voltages and terminations available.
- · Unitized, molded coil design.
- · Continuous duty rated solenoid.



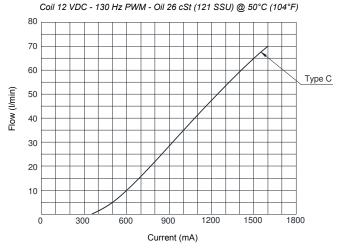
It can be used as a restrictive 2-way pressure-compensated flow control valve, blocking bypass line port (2).

### **HYDRAULIC SYMBOL**



# **PERFORMANCE**





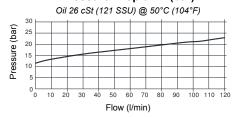
VALVE SPECIFICATIONS	
Flow Range	See curves for various versions
Max System Pressure	3500 PSI (241 bar)
Leakage	15.7 cu-in/min @ 3000 PSI
	250 cc/min @ 207 bar
Hysteresis	±5%
Viscosity Range	36 to 3000 SSU (3 to 647 cSt)
Filtration	ISO 18/16/13
Media Operating Temp. Range	-30°C / +100°C
Weight	.75 lbs (.34 kg)
Operating Fluid Media	General Purpose Hydraulic Fluid
Cartridge Torque Requirements	37 ft-lbs (50 Nm)
Coil Nut Torque Requirements	2-3 ft-lbs (3-4 Nm)
Cavity	TECNORD 3W
Cavity Tools Kit	
(form tool, reamer, tap)	40500034

PWM (Pulse Width Modulation)
400-1400 mA
120-140 Hz
7.2 Ohm ±5% at 68°F (20°C)

WARNING: the specifications/application data shown in our catalogs and data sheets are intended only as a general guide for the product described (herein). Any specific application should not be undertaken without independent study, evaluation, and testing for suitability.

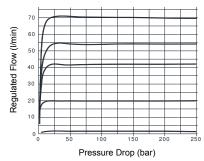
### **DIMENSIONS**

### Pressure Drop 3→2 (bar)



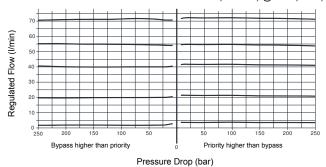
### Regulated Flow vs. Pressure

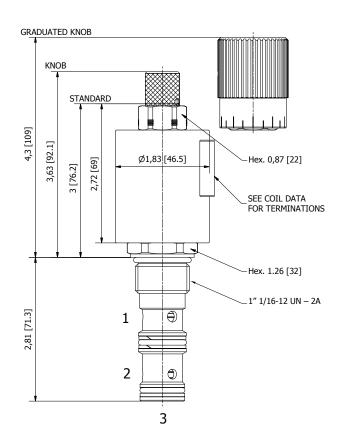
2 WAYS - Coil 12 VDC - 130 Hz PWM - Oil 26 cSt (121 SSU) @ 50°C (104°F)



## Pres. Compensation from Inlet to Work Port or Bypass Port

3 WAYS - Coil 12 VDC - 130 Hz PWM - Oil 26 cSt (121 SSU) @ 50°C (104°F)

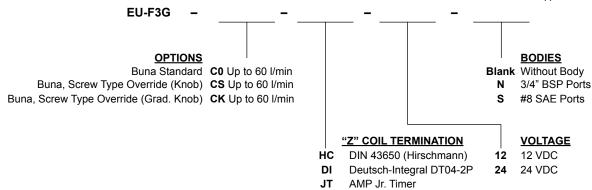




(for bodies style and sizes see section "Accessories")

## **ORDERING INFORMATION**

Approximate Coil Weight: .47 lbs (.21 kg)



**NOTES:** 1) For other flow settings, consult factory. 2) For other seals, consult factory.